

Insert Part Number		3734-1/4XHD	
Military Specification		MS51832-202	
Reference Number		KNHXH420J	
Insert Type		Extra Heavy Duty	
Internal Thread Form		UNJF	
Internal Thread Size		1/4-28	
External Thread Size		1/2-13	
Nominal Length Q	inch	0.375	
Insert Material		Stainless Steel - 303 CRES	
Insert Finish		Passivated	
Insert Coating		-	

Loksert solid keylocking inserts are an easily installed thread assembly that are ideal for replacing damaged or worn threads in virtually any material - ferrous, non-ferrous and non-metallic.

They are constructed from high quality carbon steel or extremely hard wearing stainless steel. One piece Loksert inserts are supplied with the dove-tailed locking keys pre-assembled. The pre-positioned keys automatically position the insert at the correct depth below the surface of the parent material. Lokserts are suitable for repairing and creating threads in a wide range of applications including forgings and castings and are especially suited to situations that experience heavy wear and vibration - such as mining, construction and earthmoving equipment.

COMPATIBLE LOKSERT INSTALLATION AND REMOVAL TOOLS				
TOOL TYPE	Part #			
Hand Installation tool - Miniature	-			
Hand Installation tool - Thin Wall	-			
Hand Installation tool - Heavy Duty	-			
Hand Installation tool - Universal (TW & HD)	-			
Hand Installation tool - Extra Heavy Duty	3634-1/4XHXDT			
Hand Installation tool - Solid	-			
Pneumatic Front End Assembly (FEA)	-			
Pneumatic Tool	-			

powercoil.com.au

PowerCoil and Loksert are registered trademarks of Bordo International Pty Ltd Australia

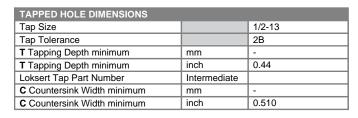


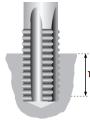


IMPORTANT The success of any drilling and tapping operation is dependant upon many factors -type of material being cut, cutting speed, coolant, equipment being used - and it is not possible to give specific drill sizes for each material. Drill sizes shown are recommendations only and Bordo International would strongly suggest that independent testing be performed for specific and critical applications.

DRILLED HOLE DIMENSIONS INTERMEDIATE/PLUG TAP				
A Tapping Drill Size	mm			
A Tapping Drill Size	inch	.453		
Tapping Drill Part Number				





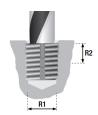




INSERT SPECIFICATIONS		
Internal Thread		1/4-28
Internal Thread Tolerance		3B
External Thread		1/2-13
External Thread Tolerance		2A (Mod)
Q Nominal Length	inch	0.375
Locking Keys	#	



INSERT REMOVAL SPECIFICATIONS				
R1 Drill Size	mm	-		
R1 Drill Size	inch	13/32		
R2 Drill Depth minimum	mm	-		
R2 Drill Depth minimum	inch	3/16		



For detailed removal instructions please visit powercoil.com.au