

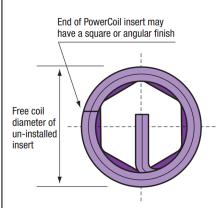
Insert Part Number		3534-10GX1.5DSLIR	
Insert Thread Form		Unified National Fine - UNF	
Nominal Thread Size		10 X 32	
Insert Length Q (installed)	D	1.5D	
Insert Length Q (installed)	inch	0.2850	
Insert Material		304 Stainless Steel	
Insert Coating/Plating		-	
Military Standard	#	MS21209-F1-15	
National Aerospace Standard	#	NASM21209-F1-15	
Federal Stock	#	5340-800-7874	
National Stock / NATO	#	5325-00-800-7874	

Optimum thread performance with Wire Thread Inserts is achieved when the inserts are installed 1/2 to 1 pitch below the surface of the tapped hole. This means that the actual length of an installed insert is equal to dimension Q less 1/2 to 1 pitch. Dimensions S and T allow for tap end clearance of intermediate taps. When using Bottoming and Spiral Flute Taps these dimensions maybe reduced by an amount equal to 2 thread pitches. Any countersink depths must be added to these dimensions.

COMPATIBLE POWERCOIL INSTALLATION	AND REMOVAL TOOLS
TOOL TYPE	Part #
Hand Installation Tool	-
Tang Break Tool	3500-TB8
Removal Tool	3500-RT2
Machine Installation Tool	3534-10GMIT
Mandrel Installation Tool	-
Captive Prewinder Tool	3534-10GHIP
Non-Captive Prewinder Tool	-
Spring Loaded tang Break Tool	3500-STB6
Pneumatic Front end assembly (FEA)	3534-10GMIP
FEA Mandrel	3534-10GMIPM
FEA Nozzle	3534-10GMIPN
Pneumatic Tool	3500-MIP1

## powercoil.com.au

PowerCoil is a registered trademark of Bordo International Ptv Ltd Australia



**TAPPED HOLE DIMENSIONS** 

Tap Size

Tap Size

**B** Major Diameter

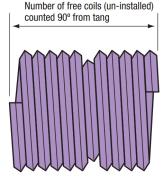
C Pitch Diameter MIN

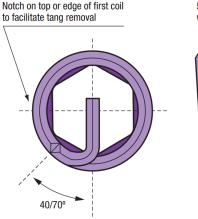
C Pitch Diameter MAX

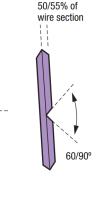
C Pitch Diameter MAX

T Tapping Depth MIN

Power Coil Tap Part Number







DRILLED HOLE DIMENSIONS INTERMEDIATE/PLUG TAP			
Drill Size	mm	5.10	
Drill Part Number		2007-5.10	
Drill Size inch	inch	13/64	
Drill Part Number inch		2006-13/64	
A Minor Diameter minimum	inch	0.197	
A Minor Diameter maximum	inch	0.202	
S Drilling Depth minimum	inch	0.426	

inch

inch

inch

inch

inch

Taper

Intermediate

**Bottoming** 

SpiralPoint

SpiralFlute

STI

1B

STI

STI

STI

UNF 10 X 32	
-	
0.2306	
0.2103	
0.2123	
0.213	
0.394	
3534-10GT	\ \ \ \ \ \ \ \ \ \ \ \ \ \ \ \ \ \ \
3534-10GI	
3534-10GB	
3534-10GSP	

3534-10GSF

drilling and tapping operation is dependant upon many factors -type of material being cut, cutting speed, coolant, equipment being used - and it is not possible to give specific drill sizes for each material. Drill sizes shown are recommendations only and PowerCoil would strongly suggest that independent testing be performed for specific and critical applications. When using wire thread inserts it is important that the drilling and tapping diameters and lengths shown are The figures outlined in these tables

**IMPORTANT** The success of any

adhered to. encompass effective free coil tolerances for most globally recognized standards and manufacturers, including those of reduced diameter wire thread inserts.

> Number of Free Coils – the number of coils on an un-installed insert counted along the insert length 90° from the tang.

