

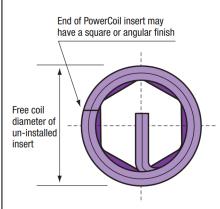
Insert Part Number		3534-5/16X2.0DSLIR		
Insert Thread Form		Unified National Fine - UNF		
Nominal Thread Size		5/16 X 24		
Insert Length Q (installed)	D	2.0D		
Insert Length Q (installed)	inch	0.6240		
Insert Material		304 Stainless Steel		
Insert Coating/Plating		-		
Military Standard	#	MS21209-F5-20		
National Aerospace Standard	#	NASM21209-F5-20		
Federal Stock	#	5340-582-7256		
National Stock / NATO	#	5325-00-582-7256		

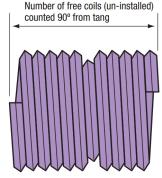
Optimum thread performance with Wire Thread Inserts is achieved when the inserts are installed 1/2 to 1 pitch below the surface of the tapped hole. This means that the actual length of an installed insert is equal to dimension Q less 1/2 to 1 pitch. Dimensions S and T allow for tap end clearance of intermediate taps. When using Bottoming and Spiral Flute Taps these dimensions maybe reduced by an amount equal to 2 thread pitches. Any countersink depths must be added to these dimensions.

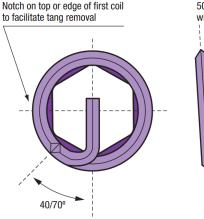
COMPATIBLE POWERCOIL INSTALLATION AND REMOVAL TOOLS				
TOOL TYPE	Part #			
Hand Installation Tool	-			
Tang Break Tool	3500-TB12			
Removal Tool	3500-RT2			
Machine Installation Tool	3534-5/16MIT			
Mandrel Installation Tool	-			
Captive Prewinder Tool	3534-5/16HIP			
Non-Captive Prewinder Tool	-			
Spring Loaded tang Break Tool	3500-STB9			
Pneumatic Front end assembly (FEA)	3534-5/16MIP			
FEA Mandrel	3534-5/16MIPM			
FEA Nozzle	3534-5/16MIPN			
Pneumatic Tool	3500-MIP2			

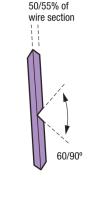
powercoil.com.au

PowerCoil is a registered trademark of Bordo International Ptv Ltd Australia

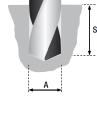


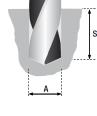







DRILLED HOLE DIMENSIONS INTERMEDIATE/PLUG TAP					
Drill Size	mm	8.20			
Drill Part Number		2007-8.20			
Drill Size inch	inch	21/64			
Drill Part Number inch		2006-21/64			
A Minor Diameter minimum	inch	0.322			
A Minor Diameter maximum	inch	0.329			
S Drilling Depth minimum	inch	0.812			







IMPORTANT The success of any drilling and tapping operation is dependant upon many factors -type of material being cut, cutting speed,

is not possible to give specific drill

sizes for each material. Drill sizes

coolant, equipment being used - and it

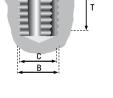
shown are recommendations only and

PowerCoil would strongly suggest that

independent testing be performed for

specific and critical applications. When using wire thread inserts it is important that the drilling and tapping

TAPPED HOLE DIMENSIONS						
Tap Size	STI		UNF 5/16 X 24			
Tap Size	-		-			
B Major Diameter		inch	0.3666			
C Pitch Diameter MIN		inch	0.3395			
C Pitch Diameter MAX	2B	inch	0.3421			
C Pitch Diameter MAX	1B	inch	0.343			
T Tapping Depth MIN		inch	0.771			
Power Coil Tap Part Number	STI	Taper	3534-5/16T			
Power Coil Tap Part Number	STI	Intermediate	3534-5/16			
Power Coil Tap Part Number	STI	Bottoming	3534-5/16B			
Power Coil Tap Part Number	STI	SpiralPoint	3534-5/16SP			
Power Coil Tap Part Number	STI	SpiralFlute	3534-5/16SF			



Number of Free Coils – the number of coils on an un-installed insert counted along the insert length 90° from the tang.

