

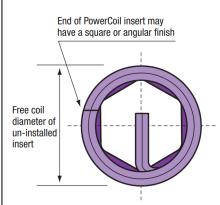
Insert Part Number		3520-6.00X2.0DSL		
Insert Thread Form		Metric Coarse		
Nominal Thread Size		M6 X 1.00		
Insert Length Q (installed)	D	2.0D		
Insert Length Q (installed)	mm	12.000		
Insert Material		304 Stainless Steel		
Insert Coating/Plating		-		
Military Standard	#	MA3329-206		
National Aerospace Standard	#			
Federal Stock	#	-		
National Stock / NATO	#	-		

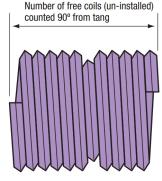
Optimum thread performance with Wire Thread Inserts is achieved when the inserts are installed 1/2 to 1 pitch below the surface of the tapped hole. This means that the actual length of an installed insert is equal to dimension Q less 1/2 to 1 pitch. Dimensions S and T allow for tap end clearance of intermediate taps. When using Bottoming and Spiral Flute Taps these dimensions maybe reduced by an amount equal to 2 thread pitches. Any countersink depths must be added to these dimensions.

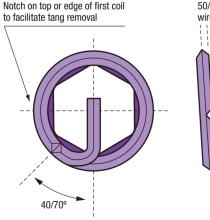
COMPATIBLE POWERCOIL INSTALLATION AND REMOVAL TOOLS				
TOOL TYPE	Part #			
Hand Installation Tool	-			
Tang Break Tool	3500-TB9			
Removal Tool	3500-RT2			
Machine Installation Tool	3520-6.00MIT			
Mandrel Installation Tool	-			
Captive Prewinder Tool	3520-6.00HIP			
Non-Captive Prewinder Tool	-			
Spring Loaded tang Break Tool	3500-STB8			
Pneumatic Front end assembly (FEA)	3520-6.00MIP			
FEA Mandrel	3520-6.00MIPM			
FEA Nozzle	3520-6.00MIPN			
Pneumatic Tool	3500-MIP1			

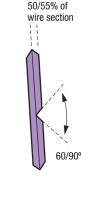
powercoil.com.au

PowerCoil is a registered trademark of Bordo International Ptv Ltd Australia



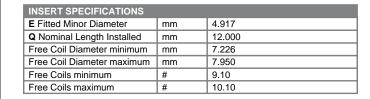


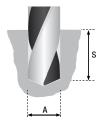


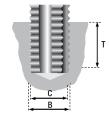


DRILLED HOLE DIMENSIONS INTERMEDIATE/PLUG TAP				
Drill Size	mm	6.30		
Drill Part Number		2007-6.30		
Drill Size inch	inch	1/4		
Drill Part Number inch		2006-1/4		
A Minor Diameter minimum	mm	6.216		
A Minor Diameter maximum	mm	6.406		
S Drilling Depth minimum	mm	16.50		

TAPPED HOLE DIMENSIONS						
Tap Size	STI		M6 X 1.00			
Tap Size	-		-			
B Major Diameter		mm	7.299			
C Pitch Diameter MIN		mm	6.650			
C Pitch Diameter MAX	5H	mm	6.719			
C Pitch Diameter MAX	6H	mm	6.742			
T Tapping Depth MIN		mm	15.50			
Power Coil Tap Part Number	STI	Taper	3520-6.00T			
Power Coil Tap Part Number	STI	Intermediate	3520-6.001			
Power Coil Tap Part Number	STI	Bottoming	3520-6.00B			
Power Coil Tap Part Number	STI	SpiralPoint	3520-6.00SP			
Power Coil Tap Part Number	STI	SpiralFlute	3520-6.00SF			







IMPORTANT The success of any drilling and tapping operation is dependant upon many factors -type of material being cut, cutting speed, coolant, equipment being used - and it is not possible to give specific drill sizes for each material. Drill sizes shown are recommendations only and PowerCoil would strongly suggest that independent testing be performed for specific and critical applications. When using wire thread inserts it is important that the drilling and tapping diameters and lengths shown are adhered to.

The figures outlined in these tables encompass effective free coil tolerances for most globally recognized standards and manufacturers, including those of reduced diameter wire thread inserts.

Number of Free Coils – the number of coils on an un-installed insert counted along the insert length 90° from the tang.

