

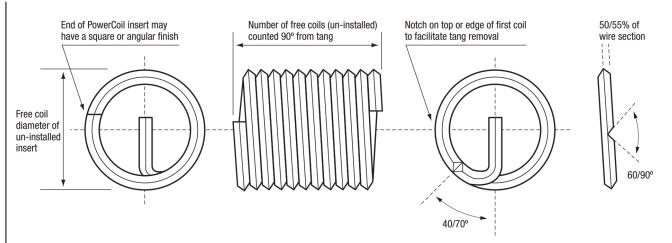
Insert Part Number		3534-10GX3.0D-MS
Insert Thread Form		Unified National Fine - UNF
Nominal Thread Size		10 X 32
Insert Length Q (installed)	D	3.0D
Insert Length Q (installed)	inch	0.570
Insert Material		304 Stainless Steel
Insert Coating/Plating		-
Military Standard	#	MS124815
National Aerospace Standard	#	NASM124815
Federal Stock	#	
National Stock / NATO	#	5325-00-663-3267

Optimum thread performance with Wire Thread Inserts is achieved when the inserts are installed 1/2 to 1 pitch below the surface of the tapped hole. This means that the actual length of an installed insert is equal to dimension Q less 1/2 to 1 pitch. Dimensions S and T allow for tap end clearance of intermediate taps. When using Bottoming and Spiral Flute Taps these dimensions maybe reduced by an amount equal to 2 thread pitches. Any countersink depths must be added to these dimensions.

COMPATIBLE POWERCOIL INSTALLATION	AND REMOVAL TOOLS	
TOOL TYPE	Part #	
Hand Installation Tool	-	
Tang Break Tool	3500-TB8	
Removal Tool	3500-RT2	
Machine Installation Tool	3534-10GMIT	
Mandrel Installation Tool	-	
Captive Prewinder Tool	3534-10GHIP	
Non-Captive Prewinder Tool	-	
Spring Loaded tang Break Tool	3500-STB6	
Pneumatic Front end assembly (FEA)	-	
FEA Mandrel	-	
FEA Nozzle	-	
Pneumatic Tool	-	

powercoil.com.au

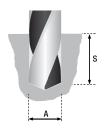
PowerCoil is a registered trademark of Bordo International Pty Ltd Australia

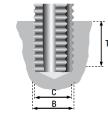


DOUGLED HOLE DIMENSIONS INTERMEDIATE (DI LIC TAR				
DRILLED HOLE DIMENSIONS INTERMEDIATE/PLUG TAP				
Drill Size	mm	5.10		
Drill Part Number		2007-5.10		
Drill Size inch	inch	13/64		
Drill Part Number inch		2006-13/64		
A Minor Diameter minimum	inch	0.197		
A Minor Diameter maximum	inch	0.202		
S Drilling Depth minimum	inch	0.711		

TAPPED HOLE DIMENSIONS				
Tap Size	STI		UNF 10 X 32	
Tap Size	-		-	
B Major Diameter		inch	0.231	
C Pitch Diameter MIN		inch	0.210	
C Pitch Diameter MAX	2B	inch	0.212	
C Pitch Diameter MAX	1B	inch	0.213	
T Tapping Depth MIN		inch	0.679	
Power Coil Tap Part Number	STI	Taper	3534-10GT	
Power Coil Tap Part Number	STI	Intermediate	3534-10GI	
Power Coil Tap Part Number	STI	Bottoming	3534-10GB	
Power Coil Tap Part Number	STI	SpiralPoint	3534-10GSP	
Power Coil Tap Part Number	STI	SpiralFlute	3534-10GSF	

INSERT SPECIFICATIONS			
E Fitted Minor Diameter	inch	0.156	
Q Nominal Length Installed	inch	0.570	
Free Coil Diameter minimum	inch	0.23	
Free Coil Diameter maximum	inch	0.26	
Free Coils minimum	#	14.20	
Free Coils maximum	#	15.90	





IMPORTANT The success of any drilling and tapping operation is dependant upon many factors -type of material being cut, cutting speed, coolant, equipment being used - and it is not possible to give specific drill sizes for each material. Drill sizes shown are recommendations only and PowerCoil would strongly suggest that independent testing be performed for specific and critical applications. When using wire thread inserts it is important that the drilling and tapping diameters and lengths shown are adhered to.

The figures outlined in these tables encompass effective free coil tolerances for most globally recognized standards and manufacturers, including those of reduced diameter wire thread inserts.

Number of Free Coils – the number of coils on an un-installed insert counted along the insert length 90° from the tang.

