

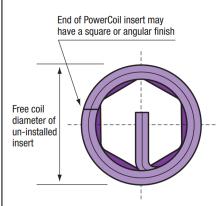
Insert Part Number		3523-12.00X1.5DSL	
Insert Thread Form		Metric Fine	
Nominal Thread Size		M12 X 1.25	
Insert Length Q (installed)	D	1.5D	
Insert Length Q (installed)	mm	18.000	
Insert Material		304 Stainless Steel	
Insert Coating/Plating		-	
Military Standard	#	MA3329-162	
National Aerospace Standard	#		
Federal Stock	#	-	
National Stock / NATO	#	-	

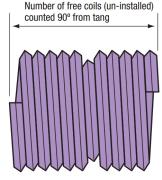
Optimum thread performance with Wire Thread Inserts is achieved when the inserts are installed 1/2 to 1 pitch below the surface of the tapped hole. This means that the actual length of an installed insert is equal to dimension Q less 1/2 to 1 pitch. Dimensions S and T allow for tap end clearance of intermediate taps. When using Bottoming and Spiral Flute Taps these dimensions maybe reduced by an amount equal to 2 thread pitches. Any countersink depths must be added to these dimensions.

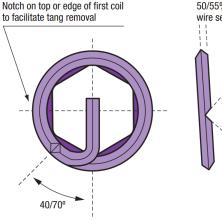
COMPATIBLE POWERCOIL INSTALLATION	AND REMOVAL TOOLS	
TOOL TYPE	Part #	
Hand Installation Tool	-	
Tang Break Tool	3500-TB15	
Removal Tool	3500-RT3	
Machine Installation Tool	3523-12.00MIT	
Mandrel Installation Tool	-	
Captive Prewinder Tool	3523-12.00HIP	
Non-Captive Prewinder Tool	-	
Spring Loaded tang Break Tool	3500-STB12	
Pneumatic Front end assembly (FEA)	3523-12.00MIP	
FEA Mandrel	3523-12.00MIPM	
FEA Nozzle	3523-12.00MIPN	
Pneumatic Tool	3500-MIP2	

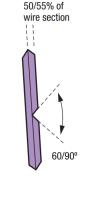
powercoil.com.au

PowerCoil is a registered trademark of Bordo International Ptv Ltd Australia





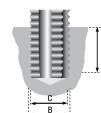




DRILLED HOLE DIMENSIONS INTERMEDIATE/PLUG TAP					
Drill Size	mm	12.30			
Drill Part Number		2007-12.30			
Drill Size inch	inch	31/64			
Drill Part Number inch		2006-31/64			
A Minor Diameter minimum	mm	12.271			
A Minor Diameter maximum	mm	12.483			
S Drilling Depth minimum	mm	23.63			



TAPPED HOLE DIMENSIONS					
Tap Size	STI		M12 X 1.25		
Tap Size	-		-		
B Major Diameter		mm	13.624		
C Pitch Diameter MIN		mm	12.812		
C Pitch Diameter MAX	5H	mm	12.898		
C Pitch Diameter MAX	6H	mm	12.926		
T Tapping Depth MIN		mm	22.38		
Power Coil Tap Part Number	STI	Taper	3523-12.00T		
Power Coil Tap Part Number	STI	Intermediate	3523-12.001		
Power Coil Tap Part Number	STI	Bottoming	3523-12.00B		
Power Coil Tap Part Number	STI	SpiralPoint	3523-12.00SP		
Power Coil Tap Part Number	STI	SpiralFlute	3523-12.00SF		



IMPORTANT The success of any drilling and tapping operation is dependant upon many factors -type of material being cut, cutting speed, coolant, equipment being used - and it is not possible to give specific drill sizes for each material. Drill sizes shown are recommendations only and PowerCoil would strongly suggest that independent testing be performed for specific and critical applications. When using wire thread inserts it is important that the drilling and tapping diameters and lengths shown are adhered to.

The figures outlined in these tables encompass effective free coil tolerances for most globally recognized standards and manufacturers, including those of reduced diameter wire thread inserts.

Number of Free Coils – the number of coils on an un-installed insert counted along the insert length 90° from the tang.



