

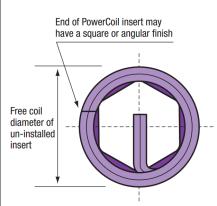
Insert Part Number		3532-8GX1.0DSL
Insert Thread Form	Unified National Coarse -	
		UNC
Nominal Thread Size		8 X 32
Insert Length Q (installed)	D	1.0D
Insert Length Q (installed)	inch	0.1640
Insert Material		304 Stainless Steel
Insert Coating/Plating		-
Military Standard	#	MS21209-C0810
National Aerospace Standard	#	NASM21209-C0810
Federal Stock	#	-
National Stock / NATO	#	5325-00-631-7891

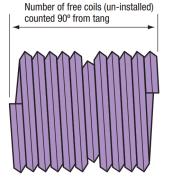
Optimum thread performance with Wire Thread Inserts is achieved when the inserts are installed 1/2 to 1 pitch below the surface of the tapped hole. This means that the actual length of an installed insert is equal to dimension Q less 1/2 to 1 pitch. Dimensions S and T allow for tap end clearance of intermediate taps. When using Bottoming and Spiral Flute Taps these dimensions maybe reduced by an amount equal to 2 thread pitches. Any countersink depths must be added to these dimensions.

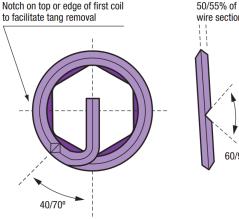
COMPATIBLE POWERCOIL INSTALLATION	AND REMOVAL TOOLS	
TOOL TYPE	Part #	
Hand Installation Tool	-	
Tang Break Tool	3500-TB6	
Removal Tool	3500-RT1	
Machine Installation Tool	3532-8GMIT	
Mandrel Installation Tool	-	
Captive Prewinder Tool	3532-8GHIP	
Non-Captive Prewinder Tool	-	
Spring Loaded tang Break Tool	3500-STB5	
Pneumatic Front end assembly (FEA)	3532-8GMIP	
FEA Mandrel	3532-8GMIPM	
FEA Nozzle	3532-8GMIPN	
Pneumatic Tool	3500-MIP1	

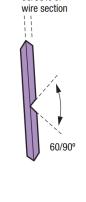
powercoil.com.au

PowerCoil is a registered trademark of Bordo International Ptv Ltd Australia



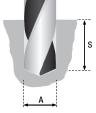


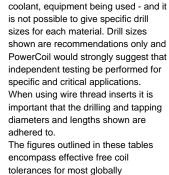




DRILLED HOLE DIMENSIONS INTERMEDIATE/PLUG TAP			
Drill Size	mm	4.40	
Drill Part Number		2007-4.40	
Drill Size inch	inch	11/64	
Drill Part Number inch		2006-11/64	
A Minor Diameter minimum	inch	0.171	
A Minor Diameter maximum	inch	0.176	
S Drilling Depth minimum	inch	0.305	

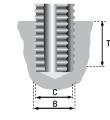






IMPORTANT The success of any drilling and tapping operation is dependant upon many factors -type of material being cut, cutting speed,

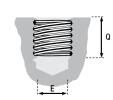
TAPPED HOLE DIMENSIONS			
Tap Size	STI		UNC 8 X 32
Tap Size	-		-
B Major Diameter		inch	0.2046
C Pitch Diameter MIN		inch	0.1843
C Pitch Diameter MAX	2B	inch	0.1862
C Pitch Diameter MAX	1B	inch	0.187
T Tapping Depth MIN		inch	0.273
Power Coil Tap Part Number	STI	Taper	3532-8GT
Power Coil Tap Part Number	STI	Intermediate	3532-8GI
Power Coil Tap Part Number	STI	Bottoming	3532-8GB
Power Coil Tap Part Number	STI	SpiralPoint	3532-8GSP
Power Coil Tap Part Number	STI	SpiralFlute	3532-8GSF



reduced diameter wire thread inserts. Number of Free Coils – the number of coils on an un-installed insert counted along the insert length 90°

recognized standards and manufacturers, including those of

INSERT SPECIFICATIONS				
E Fitted Minor Diameter	inch	0.1300		
Q Nominal Length Installed	inch	0.1640		
Free Coil Diameter minimum	inch	0.203		
Free Coil Diameter maximum	inch	0.220		
Free Coils minimum	#	3.20		
Free Coils maximum	#	3.50		





from the tang.

