

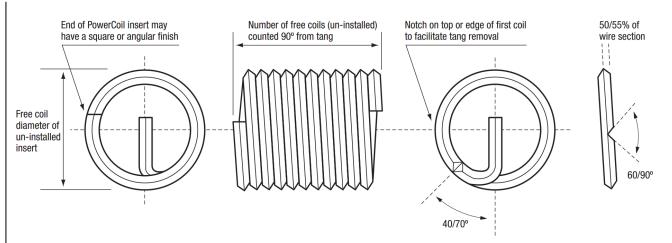
Insert Part Number		3570-1.3/8X1.0D	
Insert Thread Form		8-UN	
Nominal Thread Size		1.3/8 X 8	
Insert Length Q (installed)	D	1.0D	
Insert Length Q (installed)	inch	1.375	
Insert Material		304 Stainless Steel	
Insert Coating/Plating		-	
Military Standard	#		
National Aerospace Standard	#		
Federal Stock	#		
National Stock / NATO	#		

Optimum thread performance with Wire Thread Inserts is achieved when the inserts are installed 1/2 to 1 pitch below the surface of the tapped hole. This means that the actual length of an installed insert is equal to dimension Q less 1/2 to 1 pitch. Dimensions S and T allow for tap end clearance of intermediate taps. When using Bottoming and Spiral Flute Taps these dimensions maybe reduced by an amount equal to 2 thread pitches. Any countersink depths must be added to these dimensions.

COMPATIBLE POWERCOIL INSTALLATION AND REMOVAL TOOLS				
TOOL TYPE	Part #			
Hand Installation Tool	3500-HIT27			
Tang Break Tool	-			
Removal Tool	-			
Machine Installation Tool	-			
Mandrel Installation Tool	-			
Captive Prewinder Tool	-			
Non-Captive Prewinder Tool	-			
Spring Loaded tang Break Tool	-			
Pneumatic Front end assembly (FEA)	-			
FEA Mandrel	-			
FEA Nozzle	-			
Pneumatic Tool	-			

powercoil.com.au

PowerCoil is a registered trademark of Bordo International Pty Ltd Australia

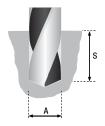


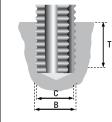
DRILLED HOLE DIMENSIONS INTERMEDIATE/PLUG TAP					
Drill Size	mm	35.00			
Drill Part Number		2608-35.00			
Drill Size inch	inch	1.3/8			
Drill Part Number inch		2607-1.3/8			
A Minor Diameter minimum	inch	1.380			
A Minor Diameter maximum	inch	1.405			
S Drilling Depth minimum	inch	1.940			

T	TAPPED HOLE DIMENSIONS							
Т	ap Size	STI			UN-8 1.3/8 X 8			
Т	ap Size	Stan			UN-8 1.1/2 X 8			
		dard						
В	Major Diameter		inc	:h	1.511			
С	Pitch Diameter MIN		inch		1.4188			
С	Pitch Diameter MAX	3B	inch		1.4259			
С	Pitch Diameter MAX	-	inch		-			
Т	Tapping Depth MIN		inch		1.810			
Р	ower Coil Tap Part Number	STI	Taper		3570-1.3/8T			
Р	ower Coil Tap Part Number	STI	Intermediate		3570-1.3/8			
Р	ower Coil Tap Part Number	STI	Bottoming		3570-1.3/8B			
Р	ower Coil Tap Part Number	STI	SpiralPoint		-			
Р	ower Coil Tap Part Number	STI	SpiralFlute		-			
11	INSERT SPECIFICATIONS							
E	Fitted Minor Diameter	inch		-				
Q	Nominal Length Installed	inch		1.375				
F	ree Coil Diameter minimum	inch		1.52				
F	ree Coil Diameter maximum	inch		1.57				
F	ree Coils minimum	#		9.00				

9.30

Free Coils maximum





IMPORTANT The success of any drilling and tapping operation is dependant upon many factors -type of material being cut, cutting speed, coolant, equipment being used - and it is not possible to give specific drill sizes for each material. Drill sizes shown are recommendations only and PowerCoil would strongly suggest that independent testing be performed for specific and critical applications. When using wire thread inserts it is important that the drilling and tapping diameters and lengths shown are adhered to.

The figures outlined in these tables encompass effective free coil tolerances for most globally recognized standards and manufacturers, including those of reduced diameter wire thread inserts.

Number of Free Coils – the number of coils on an un-installed insert counted along the insert length 90° from the tang.

